

# Home

Supreme's 'Tiny Home' on wheels is your passport to the ultimate outdoor escape!





## FEATURE PACKED

From a fully equipped kitchen with modern appliances to a spacious bathroom, the Spirit Tiny Home brings you the convenience of homecooked meals and a cozy night's sleep.

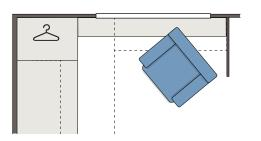
### LUXURY MEETS MOBILITY

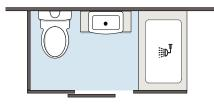
Created with the same high-quality craftsmanship Supreme is renowned for, the 'Tiny Home' is designed to offer you the ultimate in flexibility. Select a layout that suits your needs; from benches or recliners to bunk beds or a home office set-up!

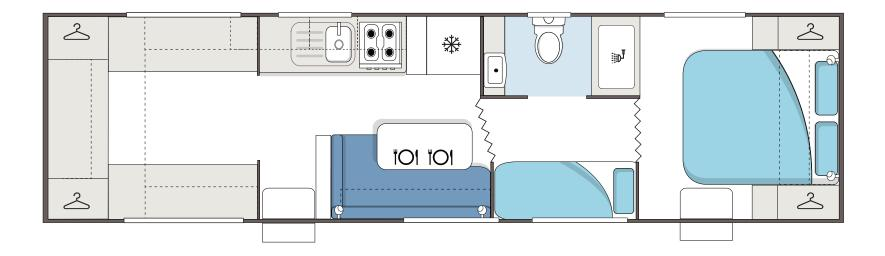
## NATURE-INFUSED DESIGN

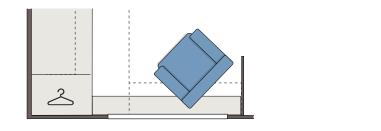
The large windows flood the living space with natural light and provide you with breathtaking views of your surroundings, be it a serene forest, a tranquil lakeside, or a majestic mountain range.

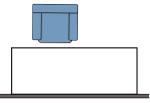






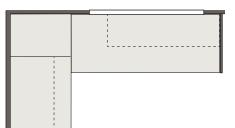


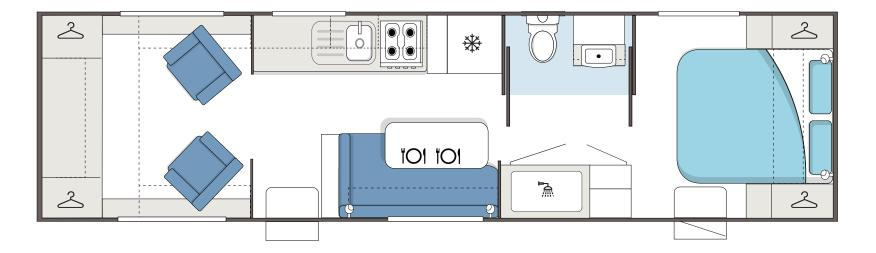


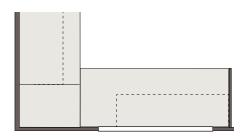


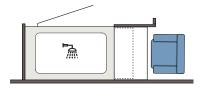
TRIPLE AXLE

3060\_CR\_K2E10B\_T





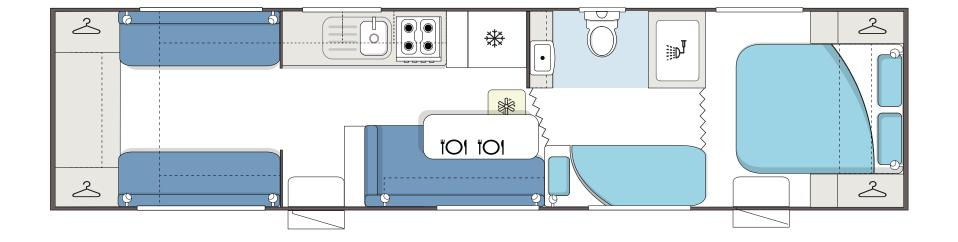




TRIPLE AXLE

3060\_CR\_K2E7B\_T





TRIPLE AXLE

3200\_CR\_K2E3B\_T

# SPECIFICATIONS

| CHASSIS   |   |
|---|---|
| Chassis   | 6" Permagal                                 |
| A-Frame (150mm\6")                                | NO Front Ext. (Extend to Spring Hangers 4") |
| Riser   | 100mm (4") at axle (NO WHEEL BOX)           |
| Suspension \ Rating                               | Roller Rocker 4000kg (TRI-AXLE)             |
| Brakes  | 10' Brakes                                  |
| Wheels  | TBD   |
| Coupling  | Vehicle Components DO-45                    |
| Bumper Bar Arms                                   | 4 arm (standard)                            |
| Spare Wheel                                       | 1 bolted on bumper bar                      |
| Water Tanks                                       | 2 x 95L + 1 x 110L Greywater                |
| Gas Bottles                                       | 2 x 9kg                                     |
| Pull out Step                                     | Aluminium Single with Light (Manual Op)     |
| Mesh Tray   | Yes (under A-frame)                         |
| Battery Pack                                      | 200Ah Lithium in Box on Chassis (G)         |
| Additional<br>information for<br>chassis (if any) | Upgraded Chains                             |

| ELECTRICAL                   |   |
|------------------------------|---|
| Annexe Light                 | 6 x Black 250mm                         |
| Door Light                   | LED grab handle (500mm)                 |
| External P.Points            | 1x240V & 1x12V/USB Combo                |
| Car & Anderson Plug          | 12 pin flat + Grey Anderson             |
| Battery Pack                 | 200Ah Lithium in Box on Chassis (G)     |
| Roof Antenna                 | Cowfish VanTenna                        |
| External Lights              | LED                                     |
| Internal Lights              | LED Large Down Lights                   |
| Solar Power                  | 2 x 210W panels                         |
| Chargers                     | REDARC Manager30                        |
| Reversing Camera             | 12V Supply (Wireless)                   |
| External TV                  | TV Box (With TV arm & Splitter)         |
| Electric Breakaway<br>System | Yes                                     |
| Water Gauge                  | For 3 tanks (LED Level Indicator)       |
| Drop Step Light              | LED Strip Light around Drop Step        |
| Pull out Step                | Aluminium Single with Light (Manual Op) |
| Light Bar                    | 500mm LED Light Bar, Front & Rear       |

| EXTERNAL                  |   |
|---------------------------|---|
| Side Windows              | Double Glazed                             |
| Main Door                 | Camec Wide Access 2RC 1908Hx878W RHH BF/W |
| 2nd Door                  | Camec Wide Access 2RC 1908Hx878W RHH BF/W |
| Insulation                | Full                                      |
| <b>Roof Hatches</b>       | 4 x Ranger RSL 12vLED 450EW x 400NS       |
| Power Hatches             | 2 x 12v (360x360)                         |
| Picnic Table              | 2No. 800 x 450                            |
| Awning                    | Sail track                                |
| Tunnel Boot               | 2 x Full (2 x Access Doors)               |
| Rear mounted<br>bike rack | Available                                 |
| Slide out<br>Kitchen      | Available                                 |
| External gas<br>bayonet   | Yes                                       |
| Cladding                  | Aluminium Composite Panel                 |
| Checker plate             | Yes                                       |
| Stabiliser Legs           | 4   |

| PLUMBING          |   |  |
|-------------------|---|--|
| H.W.S.            | Swift Gas & Electric                        |  |
| Shower            | Rectangular (Sliding Door) - Black Hardware |  |
| Shower Screen     | Sliding - Black Frame & Smoked              |  |
| External Shower   | Yes   |  |
| Toilet            | Thetford Swivel China Bowl                  |  |
| Sink Tap          | Black (MIXER)                               |  |
| Sink              | Black Sink                                  |  |
| En-suite Basin    | Counter Top - Black                         |  |
| Water Pump        | 12V Pump                                    |  |
| Water Filler      | 2 x Lockable                                |  |
| Water Gauge       | For 3 tanks (LED Level Indicator)           |  |
| External Tap      | on A-Frame                                  |  |
| BBQ Gas Point     | Yes   |  |
| Grey Water Tank   | Yes   |  |
| Mains Water Inlet | on A-Frame                                  |  |

| APPLIANCES           |   |
|----------------------|---|
| Stove                | Stovetop / Grill (3gas / 1elec burner) & Oven |
|                      | Recessed benchtop with lift up lid            |
| Rangehood            | Swift 12V - Flush Mount                       |
| Microwave            | Yes   |
| Fridge               | Dometic RUC8408X Compressor (224 Litre)       |
| Diesel Heater        | Available                                     |
| Audio/Video          | Fusion MS-RA60 & 2 internal speakers          |
| TV                   | Provision (Block & Fit TV arm only)           |
| External<br>Speakers | Yes (2 speakers - fit high)                   |
| Air Conditioner      | Dometic FreshJet Series 7                     |
| Washing<br>Machine   | Camec 2.5KG Front Loader                      |
| Wall Fans            | Yes x 6                                       |
| H.W.S.               | Swift Gas & Electric                          |
|                      |   |

| INTERNAL                 |   |
|--------------------------|---|
| Curtains                 | Match Doona Colour (All Windows & Dividing<br>Curtains) |
| Blind for door<br>window | Included with Door                                      |
| Pelmets                  | All Windows   |
| Door hinges              | Standard Hinges   |
| Magazine<br>Pocket       | 1 x pocket (800h x 400w)                                |
| Lounge Seating           | 2 x drop flaps to front                                 |
| Dividing<br>Curtain      | 2 x dividing curtain for bunk beds                      |
| Drawers                  | 3 x drawers under bunk beds                             |
| Furniture                | Ply   |
| Kitchen                  | Ply   |
| Bed Frame                | Yes   |
| Mattress                 | Queen Size Innerspring                                  |

Please note product specifications are subject to change without notice to improve function, design or otherwise



| NO | ΤE | S |
|----|----|---|
|----|----|---|









# Dealerships

## VICTORIA

Australian Caravan Centre Cnr Hume Hwy & Grasslands Ave, Craigieburn VIC 3064 03 8339 9100

# **NEW SOUTH WALES**

Australian Caravan Centre 1 Whealan Close, Heatherbrae, Newcastle NSW 2324 02 4988 7300

Australian Caravan Centre 14-18 Chinderah Bay Drive, Chinderah NSW 2487 02 4988 7350

# QUEENSLAND

Australian Caravan Centre 2 Junction Rd, Burleigh QLD 4220 07 5507 6500

Australian Caravan Centre 25 - 27 Blacksmith Court. Childers QLD 4660 07 4179 0112

### SOUTH AUSTRALIA

Adelaide RV 674 Port Wakefield Road, Green Fields SA 5107 08 8281 8889

### WESTERN AUSTRALIA

George Day Caravans 1950 Albany Hwy, Maddington WA 6109 08 9493 5557

### **NEW ZEALAND**

Fortis Caravans NZ 10 Downing Street, Takaro, Palmerston North 4412 022 695 2563

SupremeCaravans.com.au



SEE ALL LAYOUTS