Windsor

oevesis built by apollo



CHASSIS

AU designed & built hot dipped galvanised steel chassis 6 inch RHS drawbar with 6 inch RHS chassis rails AL-KO Independent Rubber Suspension (IRS) AL-KO 50mm ball coupling AL-KO electric drum brakes AL-KO 8 inch jockey wheel AL-KO drop-down stabiliser at each corner 15 inch alloy wheels with All-Terrain tyres

CONSTRUCTION

Finish - Gel-coated interior and exterior walls Roof & walls - Single piece structural composite panel Floor - Single piece structural composite panel Composite panels - Insulative foam core

APPLIANCES

Air conditioner, Ibis 4 reverse cycle roof top Stove with grill (1 electric / 3 gas burners) Fridge 188L absorbtion (12V / 240V / Gas) Washing machine front loader Water Heater 20L (Gas / 240V) Microwave 25L

POWER & ELECTRICS

Solar, 1x 180W panel and regulator House battery 1x 120Ah deep cycle, fully sealed Battery charger 25amp, 12V 7 stage Water Level Monitor Stereo/CD Player with Bluetooth connectivity Power inlet & outlet 240V Power outlet 12volt & USB charge outlet 12 pin trailer plug & Breakaway system

EXTERNAL FEATURES

Awning, rollout style
Antenna, King Jack directional over-the-air HDTV
Gas cylinders, 2x 9kg mounted on A-frame
Picnic table, fold down with LED lights
Tunnel boot for lockable storage with LED lighting
Entry door, security mesh grill and fly screen
Windows, double glazed acrylic with integrated blinds
Roof hatch to living area with LED lights
Entry grab rail with LED illumination

KITCHEN & PLUMBING

Water tank 2x 82L & 12V water pump Kitchen sink, stainless steel with flickmixer Water filtration system drinking Pressurised town water connection Laminated plywood benchtops Kitchen cabinets and drawers

BEDROOM

Queen size island bed with robes either side (n/a 196MD) Upholstered bedhead panel to front wall Storage under bed with internal access Television, 24 inch (60cm) 12V HD LED DVD/TV

ENSUITE

Vanity with undermount hand basin & flickmixer Mirror to wall above vanity Fully enclosed shower with frosted glass door Swivel cassette toilet 18L with electric flush Hand towel ring, toilet roll holder & 2x towel hooks Roof hatch above shower with 12V fan

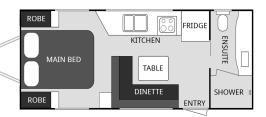


Windsor

genesis specifications

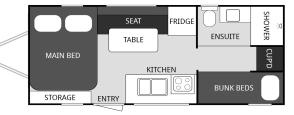


GENESIS 176 RO



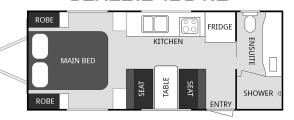
Body Length (mm)	5373 (17'8")
Overall Length (mm)	6775 (22'3")
Overall Width (mm)	2500 (8'2")
Overall Height (mm)	2970 (9'9")
Interior Height (mm)	2035 (6'8")
ATM Weight (kg)	2250*
Tare Weight (kg)	1805*

GENESIS 196 MO



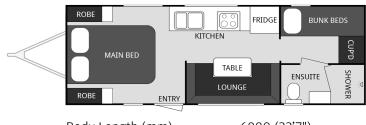
Body Length (mm)	5880 (19'4")
Overall Length (mm)	7300 (24'0")
Overall Width (mm)	2500 (8'2")
Overall Height (mm)	2970 (9'9")
Interior Height (mm)	2035 (6'8")
ATM Weight (kg)	2500*
Tare Weight (kg)	2040*

GENESIS 196 RO



Body Length (mm)	5880 (194")
Overall Length (mm)	7300 (24'0")
Overall Width (mm)	2500 (8'2")
Overall Height (mm)	2970 (9'9")
Interior Height (mm)	2035 (6'8")
ATM Weight (kg)	2500*
Tare Weight (kg)	2030*

GENESIS 220 MO



Body Length (mm)	6880 (22'7")
Overall Length (mm)	8300 (27'3")
Overall Width (mm)	2500 (8'2")
Overall Height (mm)	2970 (9'9")
Interior Height (mm)	2035 (6'8")
ATM Weight (kg)	2950*
Tare Weight (kg)	2275*

*Weights & measurements are indicative only

OPTIONAL EXTRAS

- ➤ Battery, additional 120Ah deep cycle battery
- ➤ Battery, 1x 100Ah Lithium battery + charger
- ➤ Battery, additional 100Ah Lithium battery
- ➤ BBQ gas bayonet fitting with s/s flexible hose
- Bike rack Thule (2 or 4 bikes)
- ➤ Cooker upgrade, Thetford K1520 with grill & oven
- ➤ ESC AL-KO, Electronic Stability Control

- Fridge, Dometic RUC 6408X 188L compressor
- Inverter Projecta Pure Sine Wave 1kW or 2kW
- Rear view camera with colour monitor (excludes fitment to tow vehicle)
- Toolbox to drawbar, gas bottles & generator slide
- > Toolbox to drawbar, gas bottles & storage bin
- > Water, Grey 82 litre tank